



Xiaomi Corporation

2021 Annual Results Announcement

Disclaimer

By attending the meeting where this presentation is made, or by reading the presentation materials, you agree to be bound by the following limitations:

The information in this presentation has been prepared by representatives of Xiaomi Corporation (the "Company", and together with its subsidiaries, the "Group") for use in presentations by the Group and does not constitute a recommendation regarding the securities of the Group. No part of this presentation should form the basis of, or be relied on in connection with, any contract or commitment or investment decision whatsoever.

No representation or warranty, express or implied, is made as to, and no reliance should be placed on, the fairness, accuracy, completeness or correctness of the information, or opinions contained herein. Neither the Company nor any of the Company's subsidiaries, affiliates, advisors or representatives shall have any responsibility or liability whatsoever (for negligence or otherwise) for any loss howsoever arising from any use of this presentation or its contents or otherwise arising in connection with this presentation. The information set out herein may be subject to updating, completion, revision, verification and amendment and such information may change materially.

This presentation is based on the economic, regulatory, market and other conditions in effect on the date hereof. It should be understood that subsequent developments may affect the information contained in this presentation, which neither the Company nor its subsidiaries, affiliates, advisors or representatives are under an obligation to update, revise or affirm.

The information communicated in this presentation may contain certain statements that are or may be forward looking. These statements typically contain words such as "will", "may", "expects", "forecasts", "plans" and "anticipates" and words of similar import. By their nature forward looking statements involve risk and uncertainty because they relate to events and depend on circumstances that will occur in the future. There may be additional material risks that are currently not considered to be material or of which the Company and its advisors or representatives are unaware. Against the background of these uncertainties, readers should not rely on these forward-looking statements. Neither the Company nor its subsidiaries, affiliates, advisors or representatives assume any responsibility to update forward-looking statements or to adapt them to future events or developments.

This presentation and the information contained herein does not constitute or form part of any offer for sale or subscription of or solicitation or invitation of any offer to buy or subscribe for any securities of the Company or any of its subsidiaries or affiliates in any jurisdiction. The securities of the Company have not been and will not be registered under the U.S. Securities Act of 1933, as amended (the "Securities Act"), and may not be offered, sold or delivered within the United States or to U.S. persons absent from registration under or an applicable exemption from the registration requirements of the United States securities laws.

In addition, certain information related to other companies and market in general presented in this presentation has been obtained from publicly available information. The accuracy and appropriateness of that information has not been verified by the Company and cannot be guaranteed.

No invitation is made by this presentation or the information contained herein to enter into, or offer to enter into, any agreement to purchase, acquire, dispose of, subscribe for or underwrite any securities or structured products, and no offer is made of any shares in or debentures of a company for purchase or subscription except as permitted under relevant laws.

Q4 2021 Key Highlights



Robust Financial Performance

Revenue

85.6 billion **RMB** 21.4% YoY

Adjusted Net Profit¹ 4.5 billion RMB

39.6% YoY

Leading Smartphone **Market Position**

#3

Global Market Share²

44.1 million

Global **Smartphone Shipments**

Growing User Base

508.9 million | 129.8 million

Global MIUI MAU³ 28.4% YoY

Mainland China MIUI MAU³ 17.0% YoY

Leading AloT Platform

434.0 million

AloT Connected Devices⁴ 33.6% YoY

8.8 million

Users with 5 or More **Connected Devices⁴** 40.4% YoY

¹ Defined as profit for the period, as adjusted by adding back (i) share-based compensation, (ii) net fair value changes on investments, (iii) amortization of intangible assets resulting from acquisitions, (iv) changes of value of financial liabilities to fund investors, and (v) income tax effects of non-IFRS adjustments

² According to Canalys, by shipments in Q4 2021

³ In December 2021

⁴ As of December 31, 2021, excluding smartphones, laptops, and tablets

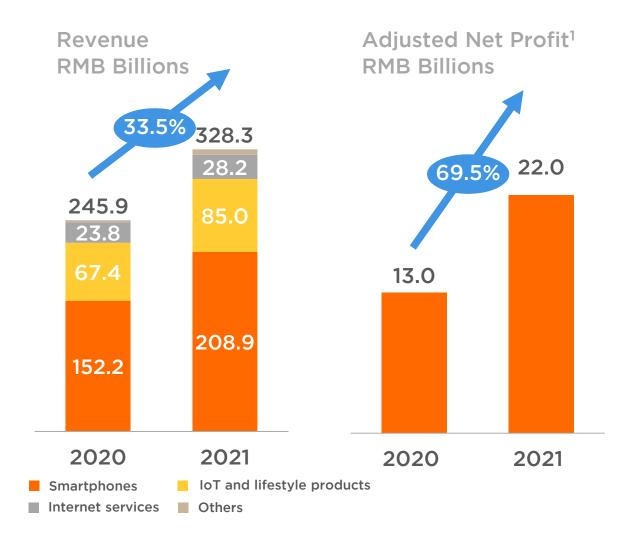
Remarkable Growth Achieved in 2021

In 2021

Total revenue RMB328.3 billion, up 33.5% YoY

Revenue of each segment achieved record highs

Adjusted net profit¹ RMB22.0 billion, up 69.5% YoY



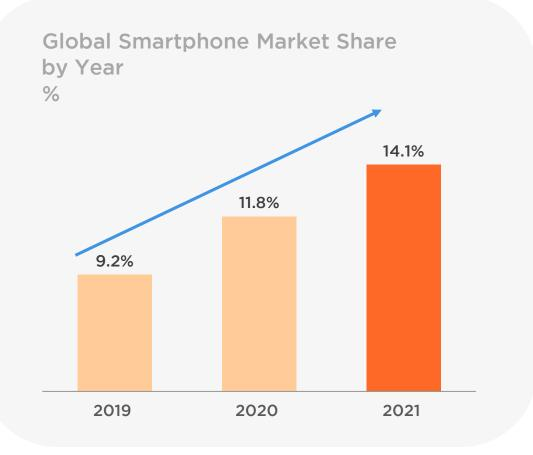
R&D Expenses Exceeded RMB13 billion in 2021, up 42.3% YoY





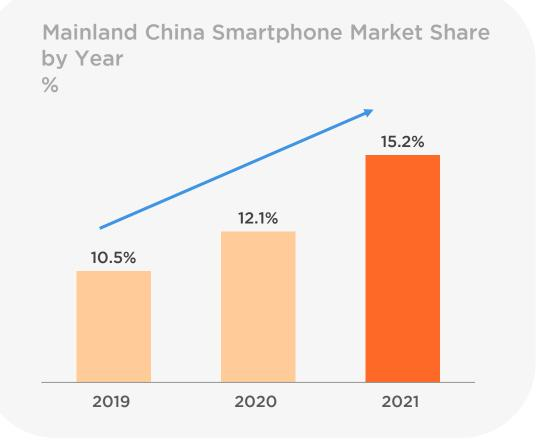
Smartphone Shipments Exceeded 190 million Units in 2021, Ranked No.3 Globally

Vendor	2021 Shipments (Million Units)	2021 Market Share	Shipments YoY Growth
Samsung	274.5	20.3%	7.4%
Apple	230.1	17.0%	11.1%
Xiaomi	191.2	14.1%	27.8%
OPPO	133.5	9.9%	15.9%
vivo	129.9	9.6%	15.4%
Others	392.2	29.1%	-7.7%
Total	1,351.4	100.0%	6.9%



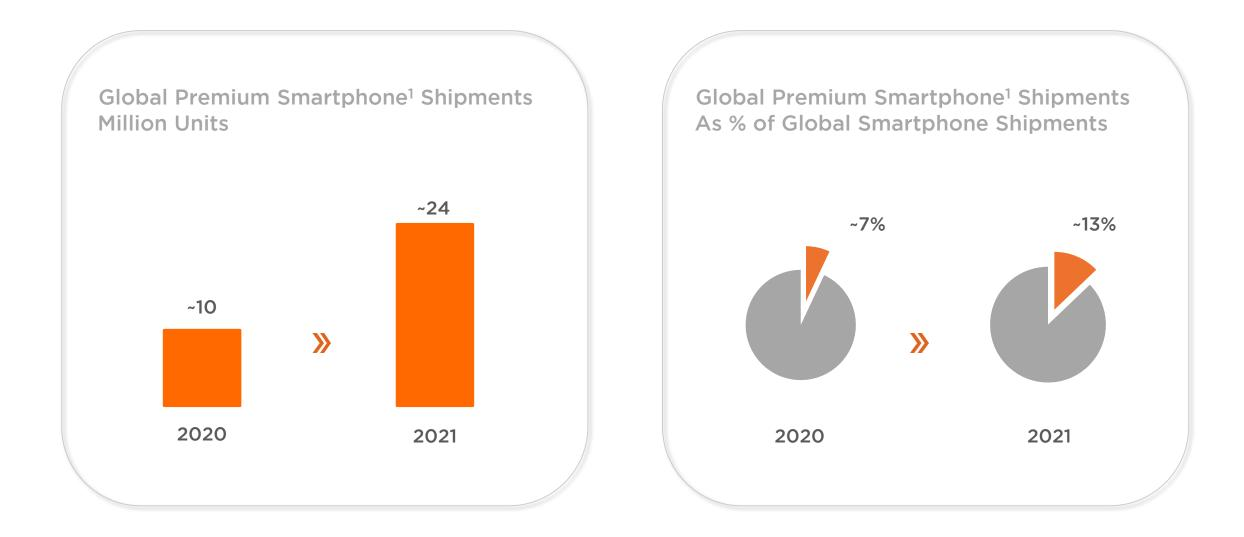
Smartphone Shipments Ranked No.3 in Mainland China in 2021 with a Record High Market Share of 15.2%

Vendor	2021 Shipments (Million Units)	2021 Market Share	Shipments YoY Growth
vivo	71.5	21.5%	23.6%
ОРРО	66.4	19.9%	14.2%
Xiaomi	50.5	15.2%	26.9%
Apple	49.4	14.8%	43.7%
HONOR	40.2	12.1%	-
Others	54.9	16.5%	-
Total	332.9	100.0%	0.8%

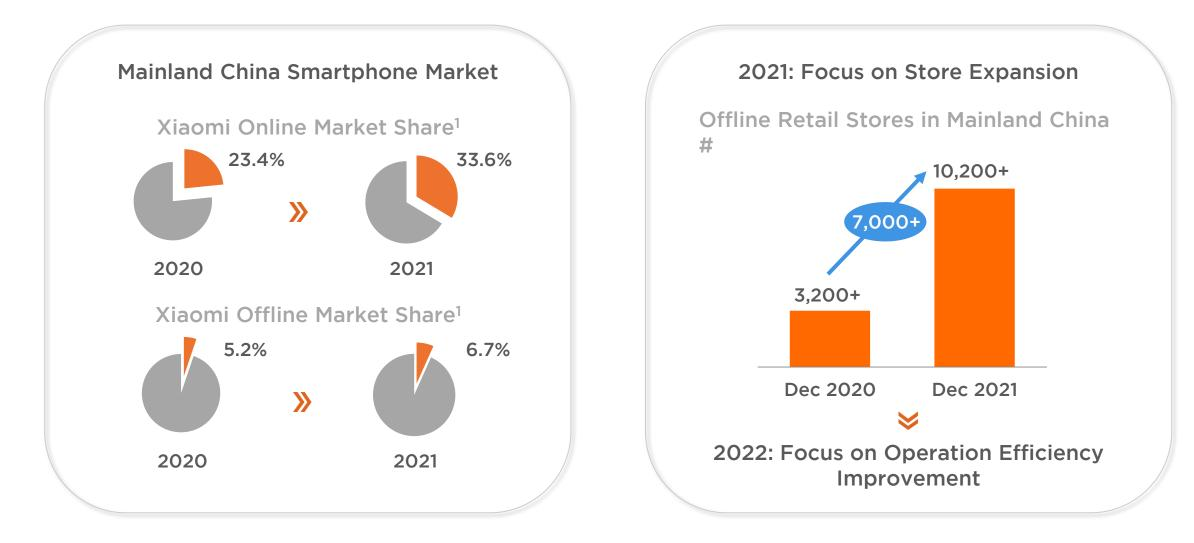


ln1

Strengthened Position in the Premium Smartphone Market



Mainland China New Retail Strategy: Store Expansion in 2021 and Operation Efficiency Improvement in 2022





Smart EV R&D Team Currently Exceeded 1,000 People

Mass Production Expected 1H 2024



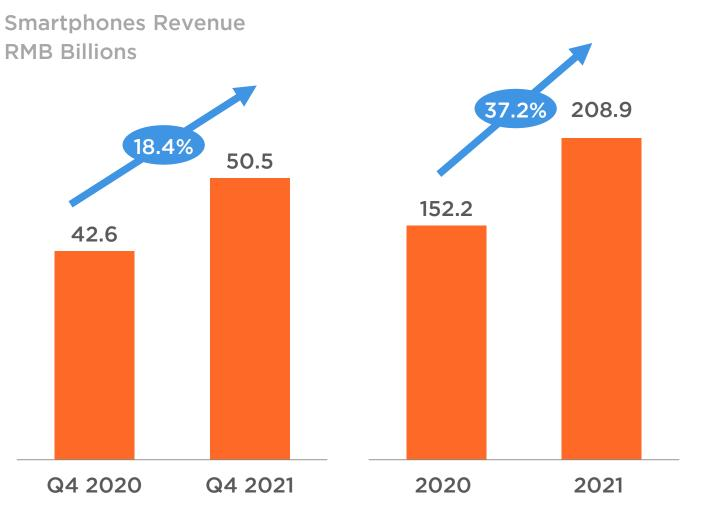


Smartphones

Strong Growth Despite Global Supply Shortage

In Q4 2021, smartphones revenue reached RMB50.5 billion, up 18.4% YoY, driven by both increased shipments and ASP growth

In 2021, smartphones revenue reached RMB208.9 billion, up 37.2% YoY. Smartphone shipments reached 190.3 million units, up 30.0% YoY, and ASP reached RMB1,098, up 5.6% YoY



Xiaomi 12 Series: Benchmarking against iPhone

Outstanding Product Performance¹

- Two different screen sizes to meet different user needs
- ✓ The latest Snapdragon[®] 8 Gen 1 Mobile Platform
- All-new imaging computing algorithm, including CyberFocus
- Industry's first 120W single cell 4,600mAh battery design, powered by Xiaomi's self-developed Surge P1 charging IC





- ¹ Based on Xiaomi 12 Pro, except that two different screen sizes are based on Xiaomi 12 and Xiaomi 12 Pro
- ² Based on Xiaomi 12 Pro in January 2022
- ³ Based on third party data in mainland China, Xiaomi 12 and Xiaomi 12 Pro in January 2022

⁴ Based on Xiaomi 12 series, including Xiaomi 12, Xiaomi 12 Pro and Xiaomi 12X, as of January 31, 2022. New user is defined as first-time Xiaomi user or returning user who switches back to Xiaomi smartphone products after using other smartphone products for longer than 30 days, based on internal data since June 1, 2018

⁵ Based on Xiaomi 12 series. including Xiaomi 12, Xiaomi 12 Pro and Xiaomi 12X, as of January 31, 2022

Redmi K50G: Elevated Gaming Experience





Redmi K50G

Mercedes-AMG Petronas Formula One Team Edition



Elevated Gaming Experience

- The latest Snapdragon® 8 Gen 1 Mobile Platform and 120W fast-charging
- \checkmark All-new dual vapor chamber heat dissipation system
- ✓ CyberEngine X-axis motor 1016 and JBL quad speakers for immersive vibration and audio effect
- Flat gaming display that features accurate color reproduction and precise touch sensitivity

Redmi K50 and Redmi K50 Pro: Flagship Performance



Exceptional All-round Features¹

- ✓ MediaTek Dimensity 9000, a TSMC 4nm-class smartphone chip
- ✓ 120W fast-charging with a large 5,000mAh battery, powered by Xiaomi's self-developed Surge P1 charging IC
- First Redmi model that features a 2K display, accelerating the access of high quality viewing experience to the mass market
- 100-megapixel ultra-clear triple cameras, and optical image stabilization greatly improving performance for hand-held shooting

Total Orders Exceeded 330,000 Units in the First 5 Minutes of Sales Launch²



MIUI 13: Stable and Smooth User Experience

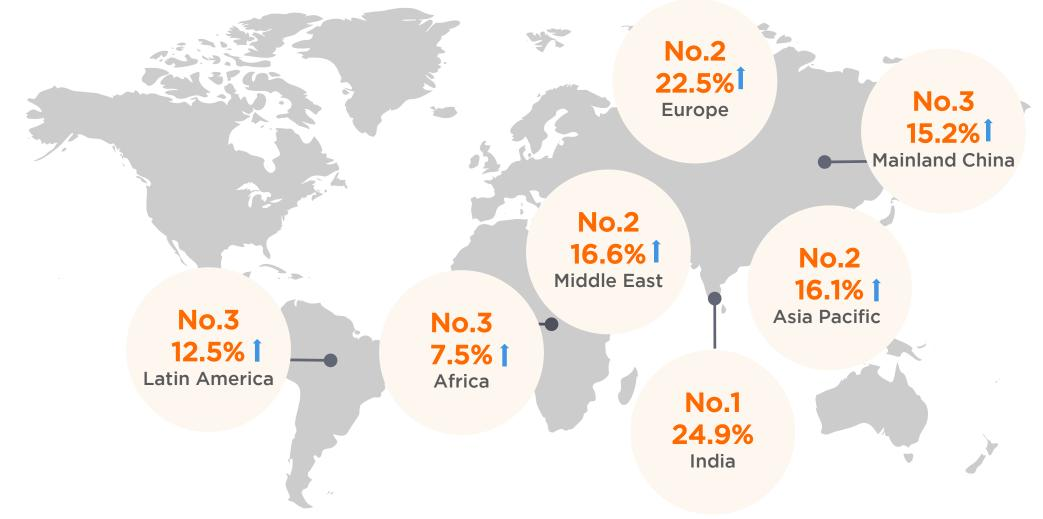




Gained Leadership Across All Major Markets

2021 Xiaomi Smartphone Market Share & Ranking

Market Share Improved Compared with 2020



Smartphone Market Share Ranked No. 1 in 14 Markets and Top 5 in 62 Markets in 2021



Ranked No.2 in Europe in 2021

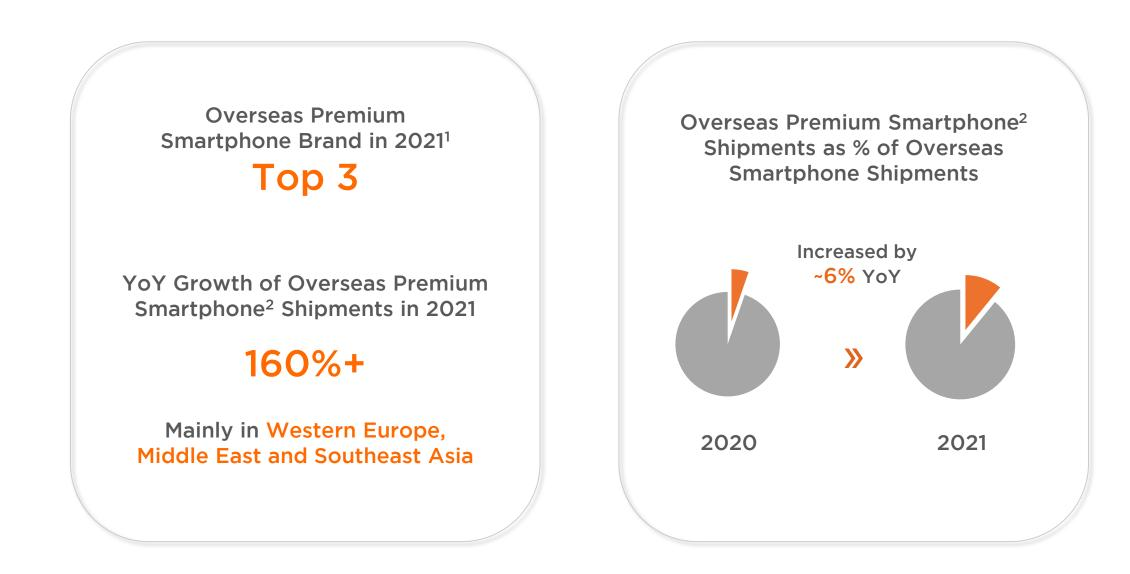
П	T	
		7

Vendor	2021 Shipments (Million Units)	2021 Market Share	Shipments YoY growth
Samsung	57.3	30.6%	-6.8%
Xiaomi	42.1	22.5%	30.1%
Apple	39.9	21.3%	-13.0%
OPPO	8.5	4.6%	77.7%
Others	39.1	21.0%	-26.9%
Total	186.9	100%	-5.6%



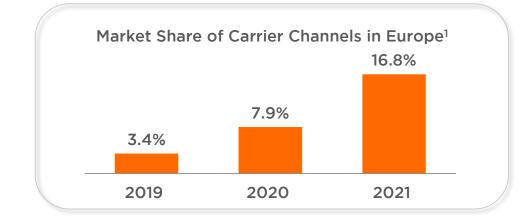
Strong Performance of Overseas Premium Smartphone Market

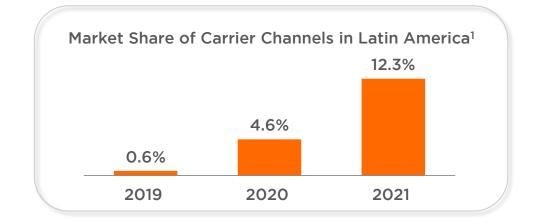




 1 According to Canalys, global shipments of smartphones at retail price \geq \$350, excluding mainland China 3 Smartphones with overseas retail price at \in 300 and above

Solid Expansion of Overseas Carrier Markets







Carrier Sub-networks as of December 31, 2021^{2,3}

Over 200

Smartphone Shipments Through Carrier Channels¹ in 2021

> Top 3 in 34 Overseas Markets

¹ According to Canalys, by shipments
² Excluding India, Nepal, Bangladesh, and Sri Lanka



AIOT

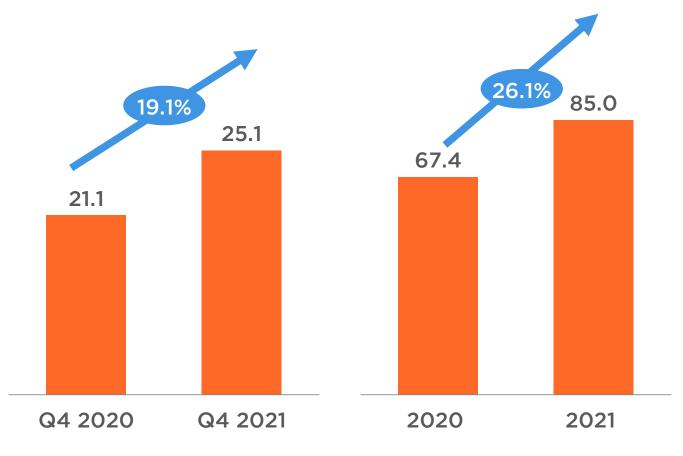
Revenue of IoT and Lifestyle Products Reached a Record High

IoT and Lifestyle Products Revenue RMB Billions


In Q4 2021, IoT and lifestyle products revenue reached RMB25.1 billion, a record high, up 19.1% YoY

In 2021, IoT and lifestyle products revenue reached RMB85.0 billion, up 26.1% YoY

Overseas IoT and lifestyle products revenue reached a record high for both Q4 2021 and 2021 full year



Global Leading Consumer AIoT Platform









exceeded 2.0 million, up 70%+ YoY

Smart Air Conditioner with Ventilation ranked No.1 on JD.com and Tmall.com for 9 Consecutive Months¹



NO.1 by Online Sales Volume in 2021

in the Direct Drive All-in-one Washer/Dryer Category

and the Mini Washing Machine Category²

¹Between April and December 2021, in terms of year-to-date cumulative sales volume in the AC with ventilation category, excluding Tmall Youpin and JD appliance channel ²According to AVC, based on online channel data. Direct drive means using motor to directly rotate the drum without a belt, hence to strengthen control, enhance washing performance and durability, and reduce noise and vibration. Mini washing machine category refers to washing machines with capacity lower than 3.5kg.


Leading Wearable Brand Globally and in Mainland China



¹ According to Canalys, wearable bands include basic bands, basic watches, and smart watches ² According to Canalys, by shipments in Q4 2021

Maintained Leadership across AloT Product Categories

2021 Online Channel Performance in Mainland China



AloT Business: Strengthening Our Leadership While Targeting High Growth Products

Mainland China AloT Market





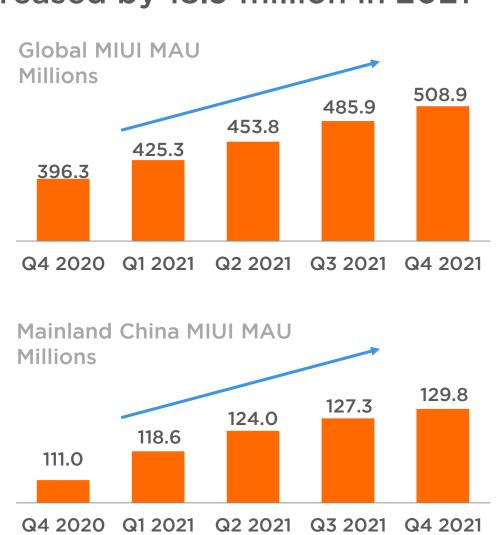
Internet Services

Global MIUI MAU increased by 112.5 million and Mainland China MIUI MAU increased by 18.9 million in 2021

Global MIUI MAU¹ reached 508.9 million, a record high, increased by 112.5 million from Q4 2020, up 28.4% YoY

Mainland China MIUI MAU¹ reached 129.8 million, a record high, increased by 18.9 million from Q4 2020, up 17.0% YoY

Global TV MAU² grew 29%+ YoY



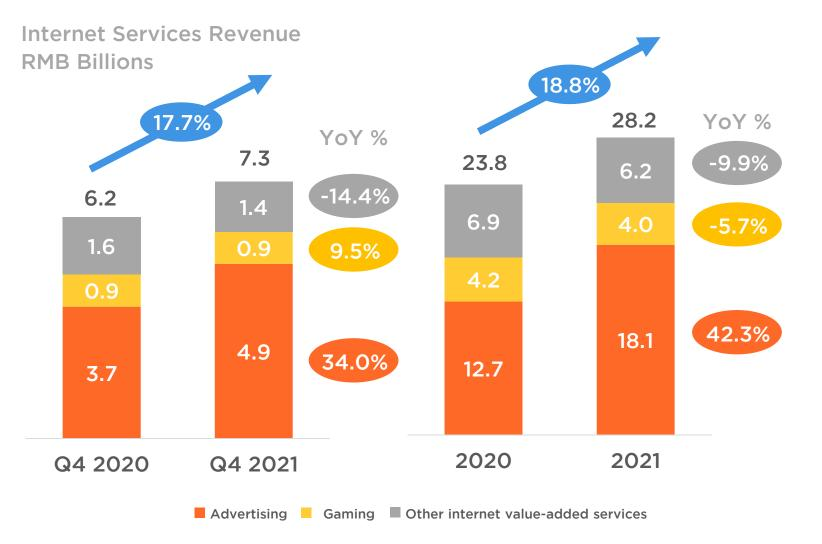
Internet Services Revenue Achieved Robust Growth

In Q4 2021, internet services revenue reached RMB7.3 billion, up 17.7% YoY

In 2021, internet services revenue reached RMB28.2 billion, up 18.8% YoY

Advertising revenue reached a record high for both Q4 2021 and 2021 full year

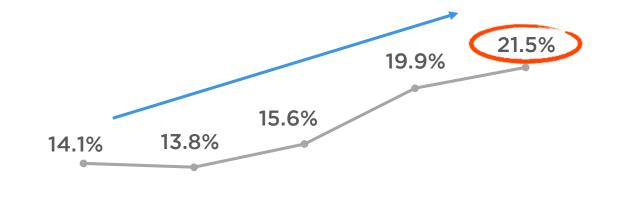
Internet services gross margin reached 76.1% in Q4 2021, due to increased contribution from our advertising business



Continued Growth in Overseas Internet Services

Overseas Internet Services Revenue as % of Total Internet Services Revenue

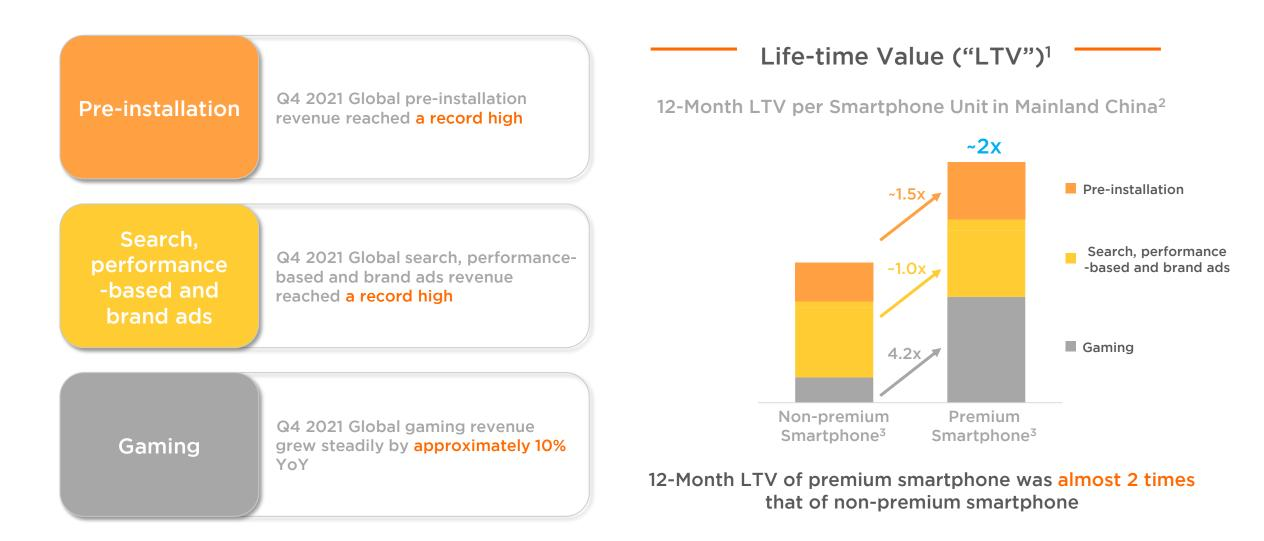
Overseas internet services revenue reached RMB1.6 billion, up 79.5% YoY in Q4 2021, accounting for 21.5% of total internet services revenue, a record high



Q4 2020 Q1 2021 Q2 2021 Q3 2021 Q4 2021

Advertising and Gaming Driving Revenue Growth





¹LTV is defined as the average cumulative internet services revenue earned per smartphone unit over the specified period and includes pre-installation, search, performance-based and brand ads, and gaming revenue

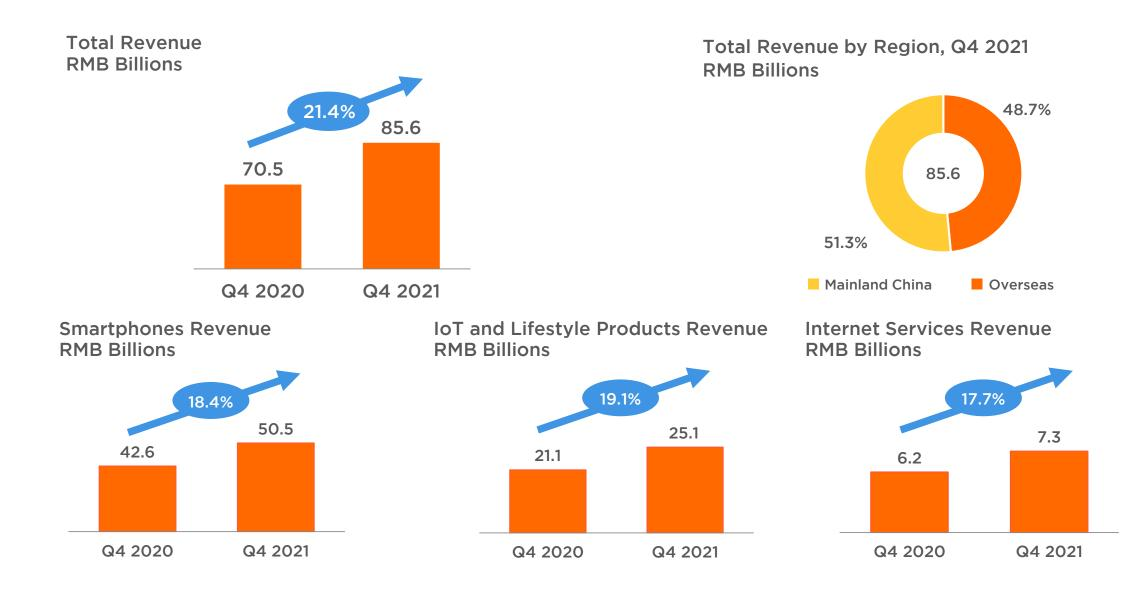
³ Smartphones with mainland China retail price at RMB3,000 and above

² As of December 31, 2021, based on smartphone models launched in mainland China since 2020

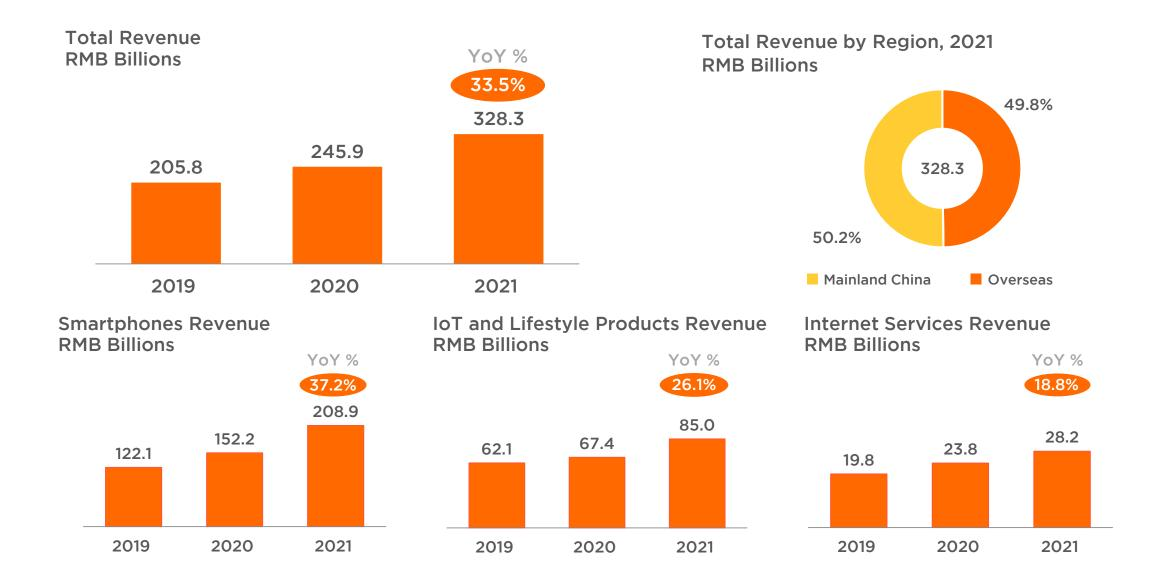


Financials

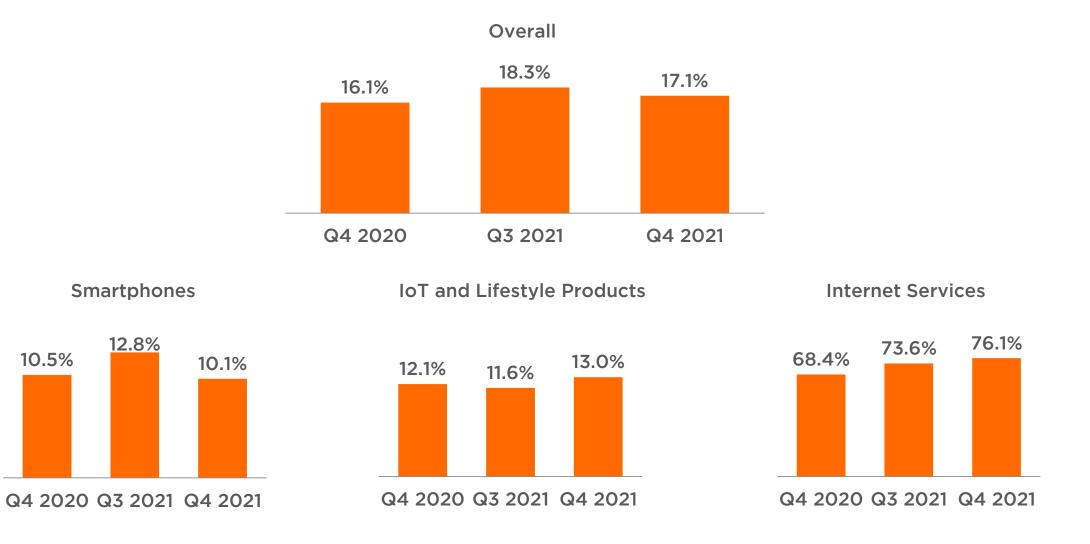
Quarterly Revenue by Region and Segment



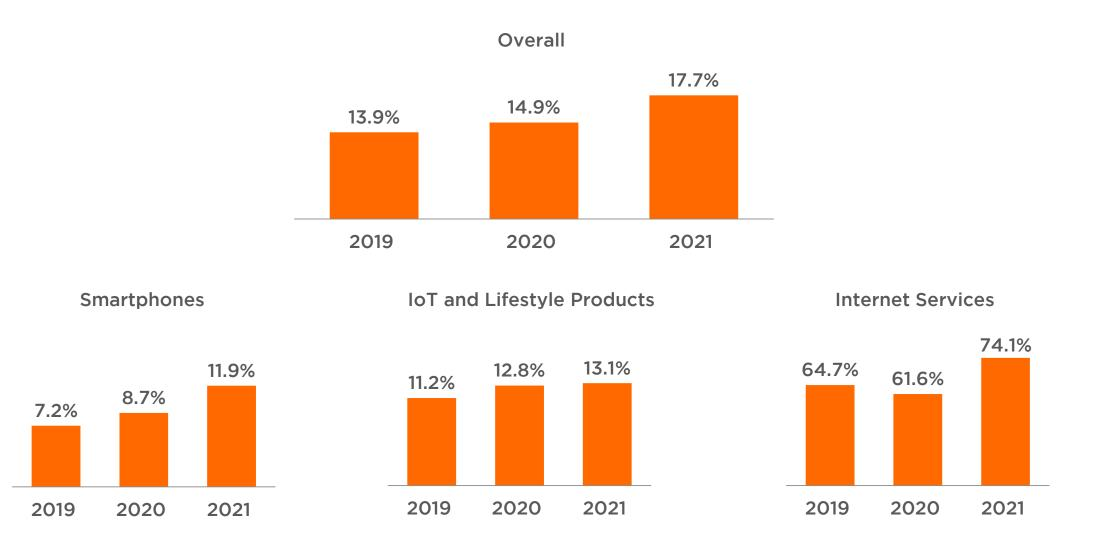
Annual Revenue by Region and Segment



Quarterly Gross Margin by Segment



Annual Gross Margin by Segment



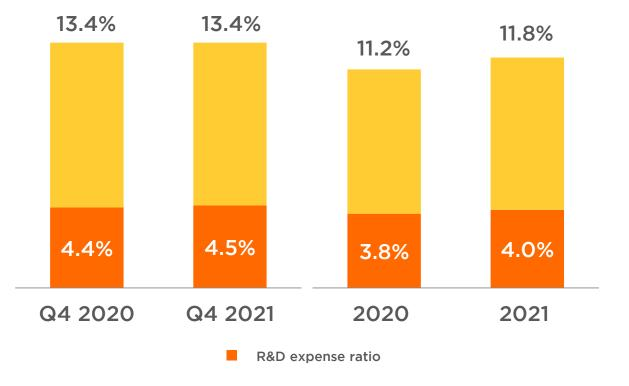
Continue to Invest in R&D



Operating Expense Ratio

Operating expense ratio was 13.4% in Q4 2021

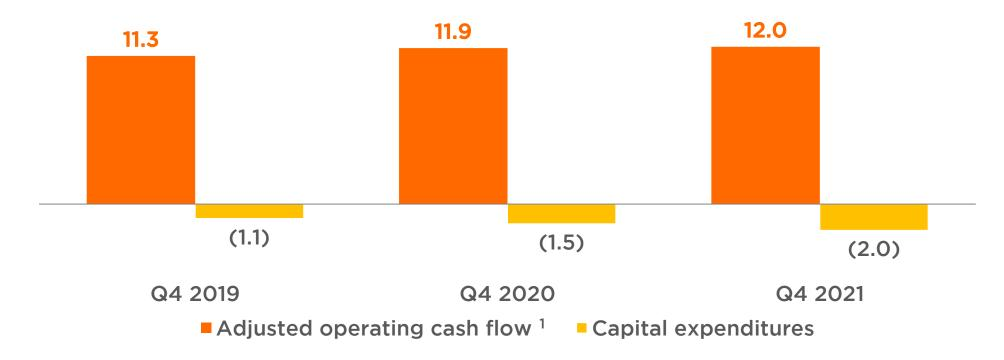
R&D expense ratio continued to increase



Robust Cash Flow Performance



Adjusted Operating Cash Flow¹ and Capex RMB Billions



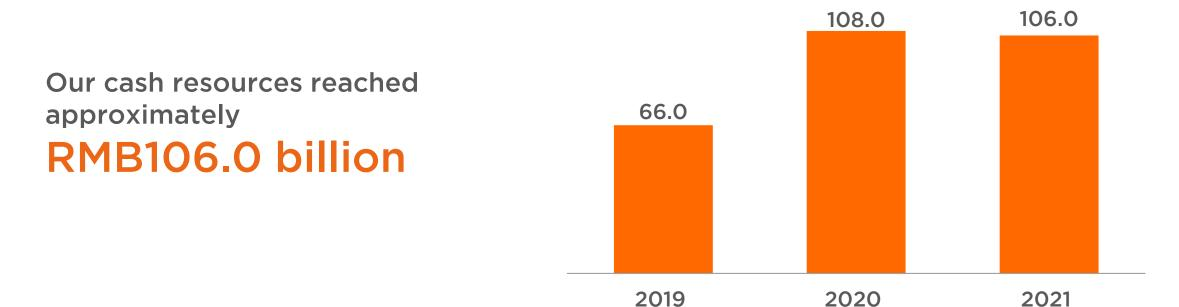
Repurchased HKD8.4 billion of Shares in 2021

¹Operating cash flow adjustments including (i) the change of loan and interest receivables and impairment provision for loan receivables mainly resulting from the fintech business; (ii) the change of trade payments related to the finance factoring business; (iii) the change of restricted cash resulting from the fintech business; and (iv) the change of deposits from customers from the Airstar bank

Strong Cash Position



Cash Resources¹ RMB Billions





ESG

ESG Awards and Recognitions



Award of Excellence in ESG



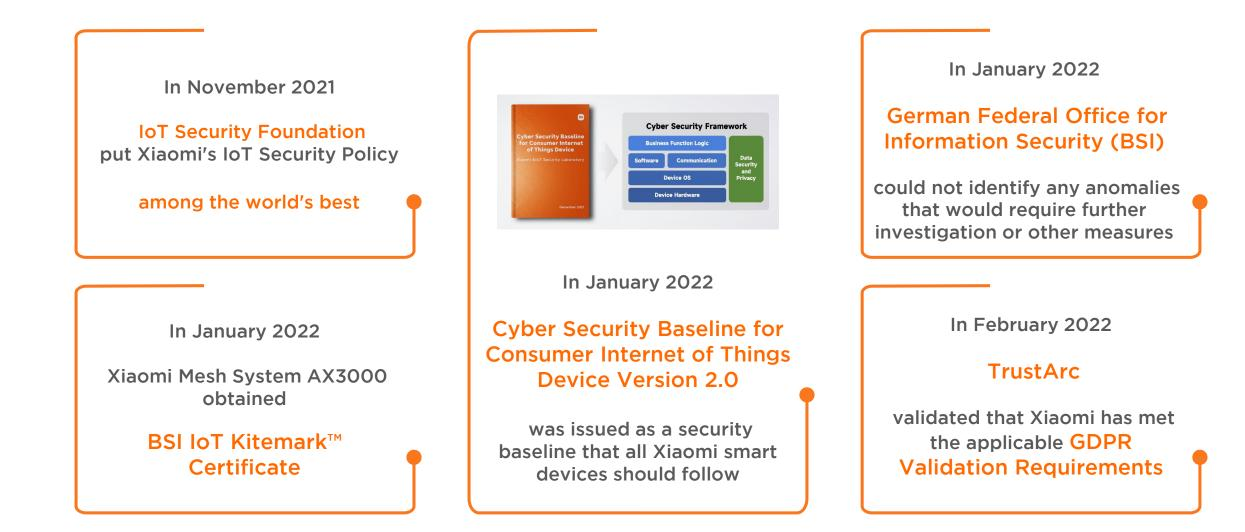
Award of Excellence in ESG by The Chamber of Hong Kong Listed Companies World's Best Employer



Recognized on the "2021 World's Best Employers" list by Forbes

Data Privacy and Cyber Security





Giving back to Our Community





In July 2021 Flood disaster relief of RMB50 million for Henan, China¹ Flood disaster relief of €1 million for Germany, the Netherlands and Belgium²

In December 2021 Covid-19 relief of RMB10 million for Xi'an, China¹ Typhoon disaster relief of US\$200,000 for Malaysia and Philippines² In October 2021 Flood disaster relief of RMB10 million for Shanxi, China¹ Volcano relief of €100,000 for Spain²

In February 2022 Covid-19 relief of HKD5 million for Hong Kong, China²

Talent Development

Xiaomi Scholarships¹ was established with RMB500 million to support 100 universities in China over 5 years. It was launched to second batch of universities in November 2021

In February 2022 Donated RMB500 million for Xiaomi Young Scholar Program¹ to support 100 universities in China over 5 years





IR@xiaomi.com